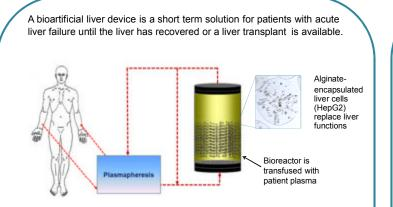
Liquidus Tracking - a new cryopreservation method for mammalian cells in three dimensional culture – useful for a biomass in a **Bioartificial Liver**

<u>E. Puschmann^{1,2}, C. Selden¹, B. Fuller²</u> ¹The Liver Group, Centre for Hepatology, Dept of Medicine, ²University Department of Surgery, Royal Free Campus, London NW3 2PF. eva.puschmann.10@ucl.ac.uk

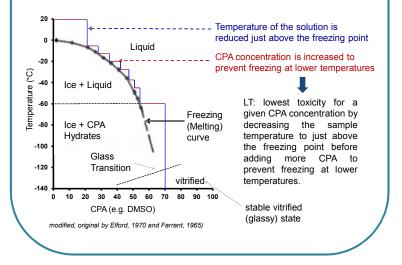
Introduction



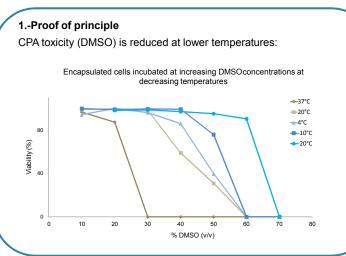
For clinical application large quantities of cells should be available immediately necessitating cryo-banking. Cryopreserving large volumes results in increased ice formation and increased cell death. By using high concentrations of cryoprotectants (CPAs) at low temperatures ice formation can be prevented; this is known as vitrification. However, high amounts of CPAs are toxic to the cells. Liquidus tracking is a new cryopreservation method that provides a vitrification process at reduced CPA toxicity.


The principle of Liquidus Tracking (LT)

CPA toxicity is reduced at lower temperatures due to less metabolic cell activity.



Results



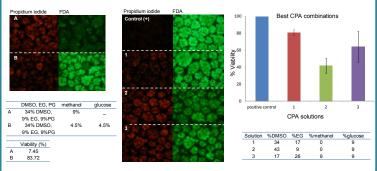


Alginate encapsulated liver cells are added to the sample container which is placed inside the controlled rate freezer of the Planer Liquidus Tracker. The CPA concentration of the sample is increased by pumping a highly concentrated CPA solution into the container while the freezer cools down. A stirring system mixes the CPA concentration to achieve a homogeneous concentration (developed by Planer and David Pegg).

3. - Reducing CPA toxicity by using different CPA combinations

To further increase cell viability, a low-toxicity CPA solution was developed with the requirement of low viscosity so that it may be used within the Liquidus Tracker. In total 29 different combinations of ethylene glycol (EG), propylene glycol (PG), DMSO glucose and methanol were tested for toxicity using

fluorescein diacetate (FDA) and propidium iodide staining



Replacing 4.5% methanol with 4.5% glucose increases viability (A, 76%). Replacing DMSO with EG increases viability (Solution 1). Solution 3 shows that methanol can be added to decrease viscosity while maintaining high viabilityapplies only if DMSO and PG concentration is low.

Conclusion

· Cryoprotectant toxicity is reduced at lower temperatures.

- The addition of glucose and partially replacing DMSO with ethylene glycol reduces CPA toxicity.
- · Methanol can be used to decrease viscosity but DMSO and PG concentration needs to be kept low to maintain high cell viability.
- A low-toxicity CPA solution in combination with Liquidus Tracking should result in sufficiently high cell viability and function in a biomass for use in a bioartificial liver.

www.planer.com

.^NEF

Eva Puschmann, a 2nd Year PhD student and holds an Impact studentship funded by UCL, Planer and The Liver Group Charity

